




INSTRUCTIONS FOR TABLET CRUSHER (HCL #7305 and #7355)






1. Place the Individual Crushing Cup into the Tablet Crusher.


2. Place the tablet into the Crushing Cup.




3. Cover the tablet with a second cup.



4. Use an up & down tapping motion to crush the tablet.



5. Excessive force is not necessary. The tapping action does the crushing.



6. Remove the cups from the Crusher.



7. Administer the medication. Dispose of the cups, and you're ready to crush the next patient's medication. No clean-up is required.

Don't crush enteric coated tablets.

Distributed by Health Care Logistics, Inc. Manufactured by Ocelco, Inc.

rev. date 5-22-08 Sheet #I7355

Call Free 1 800 848 1633 or 888 HCL INTL® (425 4685) • Fax Free 1 800 447 2923 International Call 740 477 1686 • International Fax 740 477 2923 • Web Site: http://www.hcl-intl.com • E-mail: hcl@hcl-intl.com