

ASSEMBLY INSTRUCTIONS FOR


Hygiene Station Kiosk Stand (#18921)




Step 1. Twist the two sections of the pole together.



Step 2. Twist the assembled pole into the base.



Step 3. Twist the mounting plate onto the top of the pole.



Step 4. Mount your desired hygeine station to the mounting plate with the four provided screws.